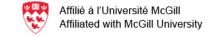
Annual Report on the Application of the Complaint Examination Procedure, on User Satisfaction and on the Enforcement of User Rights 2014-2015

Summary of the Annual Report





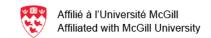


In accordance with the articles 76.10 and 76.11 of the *Act*, the annual report on the Patient Complaints Examination procedure shall:

Indicate and incorporate

- •The Activities Summary of the Local Commissioner;
- ■The Medical Complaints Examiner's Report; and
- ■The Review Committee's Report.






2014-2015

Describe

- The number of complaints received, according to the level of the treatment;
- The time taken for the examination of complaints;
- The actions taken following the examination of complaints;
- The number of complaints that gave rise to an application at the 2nd level;
- The actions taken to improve user satisfaction and foster the enforcement of user rights.

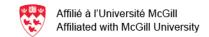




Activities Summary of the Commissioner

Annual Report 2014-2015





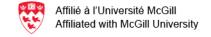
Handling of the Complaints

2014-2015

By the Commissionner

Complaints in process on April 1st 2014	3
Received during the fiscal year	29
Concluded during the fiscal year	32
Current as of March 31st 2015	0
Application to the Health Services Ombudsman	4





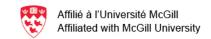
Number of Types of Complaints

2014-2015

By the Commissioner

Accessibility / Continuity	1 (2%)
Financial Aspects	2 (5%)
Specific Rights	6 (14%)
Environment / Material Resources	9 (21%)
Relationships	12 (29%)
Care and Services	12 (29%)
TOTAL	42 (100%)





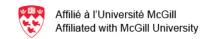
Processing Level (Per Type)

2014-2015

By the Commissioner

Abandoned by the User	1
Interrupted	2
Refused	4
Dismissed upon summary examination	2
Examined with measures	16
Examined without measure	17
TOTAL	42





Processing Level (per complaint) Examined by the Commissioner

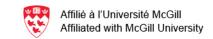
2014-2015

Less than 3 days	15
From 4 to 15 days	1 75%
from 16 to 30 days	7
From 31 to 45 days	<u> </u>
From 46 to 60 days	2
From 61 to 90 days	4 > 25%
From 91 to 180 days	1
181 days and more	<u> </u>
TOTAL	32 (100%)

Average Processing Time:

29 days in 2014-2015 vs 16 days in 2013-2014.





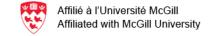


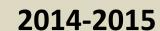
Measures Identified (per Indicator) – (1) By the Commissioner

2014-2015

In Individual Impact	Complaints	Interventions
Adaptation of Care and Services	6	7
Adaptation of the Environment	7	0
TOTAL	10	7







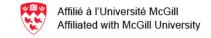
\bigcirc

Measures Identified (per indicator) – (2)

By the Commissioner

In Systematic Impact	Complaints	Interventions
Adaptation of Care and Services	7	0
Adaptation of the Environment	71	12
Adoption Policies/By- laws/Protocols	18	37
TOTAL	26	49





Activities Summary –

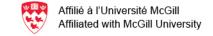
2014-2015

Handled by the Commissioner

Complaints*	32
Interventions*	36
Assistances	421
Consultations	14
TOTAL	503

*Cases oriented for non medical disciplinary study (HR): 3






Requests for Assistance (per Subject)

2014-2015

Processed by the Commissioner

Accessibility / Continuity	25 (6%)
Financial Aspects	23 (5%)
Specific Rights	179 (43%)
Environment / Material Resources	56 (13%)
Relationships	35 (8%)
Care and Services	103 (25%)
ТОТ	AL 421 (100%)






Medical Complaints Examiner's Report

Annual Report 2014-2015






Examination of the Medical Complaints by the Medical Complaints' Examiner

2	01	4	-2	01	15

Medical Complaints in process on April 1st 2014	2
Received during the fiscal year	15
Concluded during the fiscal year	17
Current as of March 31st 2015	0
Application to the Review Committee	0






2014-2015

Number of Types of Medical Complaints Examined by the Medical Complaint Examiner

Other (Category reserved for Medical Acts)* 17 (100%)

*Acts related to a Doctor, Dentist, Pharmacist or Resident.





Processing Level (per Type)


2014-2015

Examined by the Medical Complaint Examiner

Abandoned by the User	1
Interrupted	0
Refused	0
Dismissed upon summary examination	2
Examined with measures	1
Examined without measure	<u>13</u>
TOTAL	17

Case Transferred for Disciplinary Study: 0





2014-2015

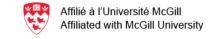
Processing Time (per complaint)

Examined by the Medical Complaint Examiner

Less than 3 days	0 \
From 4 to 15 days	3 65%
From16 to 30 days	4
From 31 to 45 days	4
From 46 to 60 days	4
From 61 to 90 days	0 > 35%
From 91 to180 days	2
TOTAL	17 (100%)

Average Processing Time: 40 days in 2014-2015 vs 34 days in 2013-2014.








Measures Identified (per indicator) 2014-2015 By the Medical Complaint Examiner

In Individual Impact	Medical Complaints
Sub-total	1
In Systematic Impact	Medical Complaints
Sub-total	2
TOTAL	3






Review Committee's Report

Annual Report 2014-2015





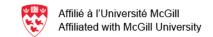
Summary of the Review Application 2014-2015

By the Review Committee

In process on April 1st 2014	0
Received during the fiscal year	0
Concluded during the fiscal year	0
Current as of March 31st 2015	0

Average Processing Time: 0 day in 2014-2015 vs 58 days in 2013-2014.



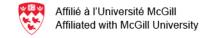


2014-2015

Review Process *By the Review Committee*

Final Opinion	Number
Confirmation of the conclusions of the Medical Complaint Examiner	0
Request of a supplementary examination	0
Disciplinary investigation	0
Recommendation to resolve matter	0
TOTAL	0






Conclusion

Annual Report 2014-2015






Actions taken following the examination of complaints and medical complaints and the handling of interventions, 98 measures were identified:

- To improve services;
- To foster the enforcement of patients' rights;
- To strengthen the legal obligations of the Institute, according its mission;
- To improve the quality of medical acts.





The Wachtdog Committee is responsible to insure follow-up with the Board of Directors of the measures that were identified until their implementation.

www.douglas.qc.ca/commissioner



